

How can my avatar help the world?

- Student Writing Guide -





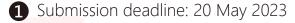
Kids A-Z planet sent all avatars a mission invitation.

Can you make your avatar to accept it? What superpowers does your avatar have? How can your avatar help the world?

Write on the "How can my avatar help the world?" topic and submit with your Kids A-Z avatar picture.

- Lower Primary (P.1 3), the word limit is 50 150 words
- Upper Primary (P.4 6), the word limit is 80 200 words

Submission







Email the scanned copy to: marketing@mangosteems.hk



Mail the hardcopy to mangoSTEEMS HK Rm 3703-05, 37/F, 9 Wing Hong Street, Cheung Sha Wan, Kowloon, HK

Rules

- Late submission will not be accepted.
- The competition result will be announced at the end of June.
- Writing must be on the worksheet provided, including the school name, student name and class information.
- Writing must be the original work of the student.
- Plagiarism is not allowed.
- In case of any dispute, the decision of mangoSTEEMS HK and Learning A-Z shall remain final.

More Details





Before writing, you can...


- 1. Draft your ideas and imagine your avatar
 - What are your superpowers for the avatar? Can you describe it?
 - Any world issues you found? and any things you want to help?
 - When? Where? How can superpowers be used?
 - What are the good things if we can help out?
- 2. Make Up your avatar




- 1 Login for your Kids A-Z account
- 2 Click Star Zone > Avatar Builder. Make up your awesome avatar to match the theme.
- **3** You can earn stars by doing READ, LISTEN, QUIZ activities.
- 4 Print screen the picture, adjust the size for printing. Paste on the worksheet for submission.
- 3. You can **Read** some books in Kids A-Z Reading Room > Leveled Books, to get some writing ideas. Here are some books on different levels for reference.


I Love the Earth (Level B)
Because you recycle (Level D)
Caring for Earth (Level E)
Community Workers (Level F)

Earth's Water (Level H, K, N) Where We Get Energy (Level K) Alternative Fuel Cars (Level V) The Story of Plastic (Level Y)













After writing, you can...

Read, Check and Edit your work before submitting. Writing checklist:

- () My beginning paragraph tells about the topics and a feeling of it.
- () The middle paragraph describes my ideas. Each idea has details.
- () I use descriptive or sensory words.
- () Each sentence is complete and makes sense.
- () The last paragraph has an interesting idea and details that sum up the topics.
- () Use correct spelling, capital, lowercase letters, punctuation, preposition, tenses, etc.